SDG PROGRESS IN AFRICA

Eve de la Mothe Karoubi SDSN Team call – 19 June 2019





UN SDSN

- Operating under the auspices of the UN Secretary General since 2012
- Led by Prof. Jeffrey Sachs
- Mobilizes scientific and technical expertise from academia, civil society, and the private sector for solutions-oriented problem solving



PRIORITIES



Global network of knowledge institutions



SDG Academy



Policy analysis (SDG data, pathways, mapping etc.)

POLICY ANALYSIS

SDSN has led thinking on SDG implementation, financing, and monitoring, with:

- "Getting Started" guides
- Indicators for the SDGs
- SDG Index reports
- Data revolution
- Financing for Development
- Long-term pathways

SUSTAINABLE DEVELOPMENT REPORT 2019

Transformations to achieve the Sustainable Development Goals Includes the SDG Index and Dashboards



https://www.sdgindex.org

Global editions



Continental editions



Subnational editions

(regions and cities)

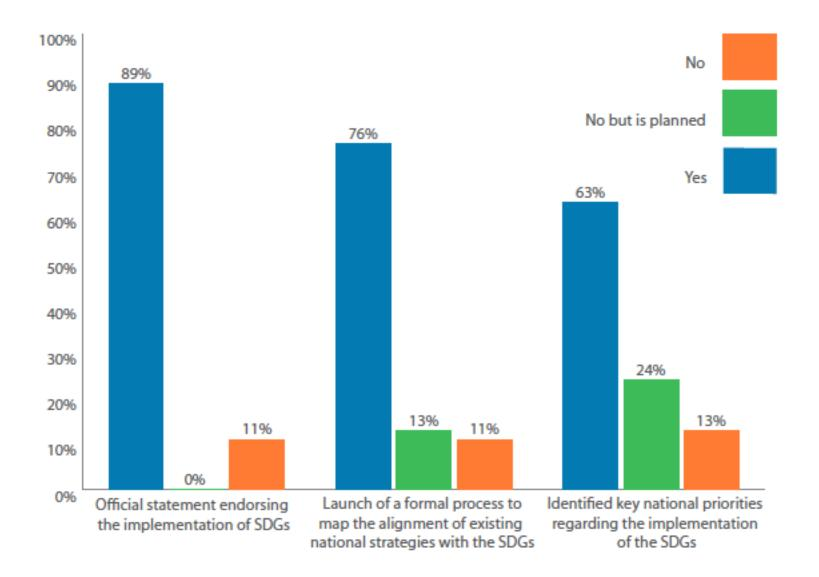
REPORT BACKGROUND

- Global SDG Index and Dashboards Report published since 2016
- First Africa SDG Index & Dashboards report published July 2018 in partnership with the SDG Center for Africa
- 2019 Africa Report focuses on:
 - SDG implementation efforts in all 54 countries
 - 5 case studies on best practices on SDG implementation
- 2020 report on "leave no one behind" and the COVID-19 pandemic will be published in July

Government implementation efforts

- SDGs have widely received official endorsements and have been incorporated into national strategies
- imes Lack of understanding on gaps and what it will take to reach the SDGs
- imes Very little consideration for the financial needs and funding
- Stakeholder engagement can be significantly improved
- Lack of funding and resources is the single most significant challenge both in terms of SDG implementation and monitoring

Most committed areas





DATA SELECTION

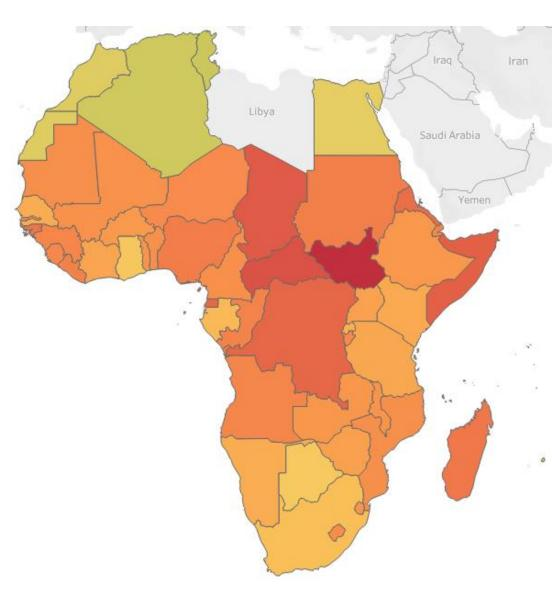
- 67 indicators retained from Global SDG Index Report, with adjusted thresholds
- 30 Africa-specific indicators
- Coverage criteria for new indicators
 - Data must be available for 80% of countries
- Sources
 - Official and non-official internationally harmonized data
 - International organizations, academia, research papers

LIMITATIONS

- Insufficient data availability/coverage:
 - Libya and Seychelles excluded
 - Only 4 countries have complete data coverage
- Statistical capacity: much of the data are collected by international organizations
- Time lag: some data points are old (for example from a single HH survey) and won't be updated

AFRICA INDEX RANKING

Rank	Country	Score
1	Mauritius	66.19
2	Tunisia	66.12
3	Algeria	65.77
4	Morocco	64.37
5	Cabo Verde	64.08
6	Egypt, Arab Rep.	63.78
7	São Tomé and Príncipe	61.84
8	Botswana	61.64
9	Ghana	61.19
10	South Africa	60.43



AFRICA DASHBOARD

For 13 of the 17 goals, not a single African country has achieved "green," according to the Dashboard's system of color-coding



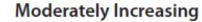
TRENDS ANALYSIS

- 59 out of 97 indicators for which time series data are available
 - No time series for Goals 10 and 12
- Across all goals, the most frequently-observed trend is stagnation





Decreasing score, i.e. country is moving in the wrong direction Score remains stagnant or is increasing at a rate below 50% of the growth rate needed to achieve the SDG by 2030



Score is increasing at a rate above 50% of the required growth rate but below the rate needed to achieve the SDG by 2030



On track or Maintaining SDG achievement

Score is increasing at the rate needed to achieve the SDG by 2030 or performance has already exceeded SDG achievement threshold

Nigeria Dashboards

CURRENT ASSESSMENT – SDG DASHBOARD



▼ SDG TRENDS





TRACK AFRICAN PROGRESS ON SDGs

Q Search country

Or click on a country to track its progress

www.africasdgindex.org

New interactive dashboard: https://countries.africasdgindex.org/#/



Thank you!

Email:

Eve.delamothekaroubi@unsdsn.org

africa@sdgindex.org